

Attachment 1 Photographs; Page 1 of 14; Date Issued: August 2, 2023;



Overall view of the unit, Flexible Cables for Fielding wiring. Models: NOVO EVA-07S-PU, NOVO EVA-09S-PU, NOVO EVA-12S-PU



Overall view of the unit, Flexible Cables for Fielding wiring. Models: THOR 07AS-P US, THOR 09AS-P US, THOR 12AS-P US.

REPORT: 80136127; PROJECT: 80136127;



Attachment 1 Photographs; Page 2 of 14; Date Issued: August 2, 2023;



Rear view of the unit



Rear view of the unit

REPORT: 80136127; PROJECT: 80136127;



Attachment 1 Photographs; Page 3 of 14; Date Issued: August 2, 2023;



Right side view of the unit



Holster removed

REPORT: 80136127; PROJECT: 80136127;



Attachment 1 Photographs; Page 4 of 14; Date Issued: August 2, 2023;




Left side view of the unit



Wiring compartment's protective cover removed



Attachment 1 Photographs; Page 5 of 14; Date Issued: August 2, 2023;



Internal view of the unit. Top cover opened




Overall view of the Top cover. Alternative construction. Bottom case are same. Models: NOVO EVA-07S-PU, NOVO EVA-09S-PU, NOVO EVA-12S-PU, are similar to Models: THOR 07AS-P US, THOR 09AS-P US, THOR 12AS-P US, except in different shape of Top cover.


REPORT: 80136127; PROJECT: 80136127;



Attachment 1 Photographs; Page 6 of 14; Date Issued: August 2, 2023;



Internal view of the unit



Internal view of the unit

REPORT: 80136127; PROJECT: 80136127;



Attachment 1 Photographs; Page 7 of 14; Date Issued: August 2, 2023;



PWB module view



PWB module view



Attachment 1 Photographs; Page 8 of 14; Date Issued: August 2, 2023;



Top view of AC Charging Core Board, V 1.40




Bottom view of AC Charging Core Board, V 1.40



Attachment 1 Photographs; Page 9 of 14; Date Issued: August 2, 2023;




Top view of AC Charging Connect Top Board, V 1.90




Bottom view of AC Charging Connect Top Board, V 1.90



Attachment 1 Photographs; Page 10 of 14; Date Issued: August 2, 2023;



Top view of Single Phase AC Charging Connect Board, V 1.80





Bottom view of Single Phase AC Charging Connect Board, V 1.80

REPORT: 80136127; PROJECT: 80136127;



Attachment 1 Photographs; Page 11 of 14; Date Issued: August 2, 2023;





REPORT: 80136127; PROJECT: 80136127;



Attachment 1 Photographs; Page 12 of 14; Date Issued: August 2, 2023;



Top view of Three Phase AC Charging SPD&PE Relay Board, V 1.40



Bottom view of Three Phase AC Charging SPD&PE Relay Board, V 1.40

REPORT: 80136127; PROJECT: 80136127;



Attachment 1 Photographs; Page 13 of 14; Date Issued: August 2, 2023;



Top view of Three Phase AC Charging Control Board, V 1.70



Bottom view of Three Phase AC Charging Control Board, V 1.70



Attachment 1 Photographs; Page 14 of 14; Date Issued: August 2, 2023;



Overall view of the CCID20 Sensor



Side view of the CCID20 Sensor